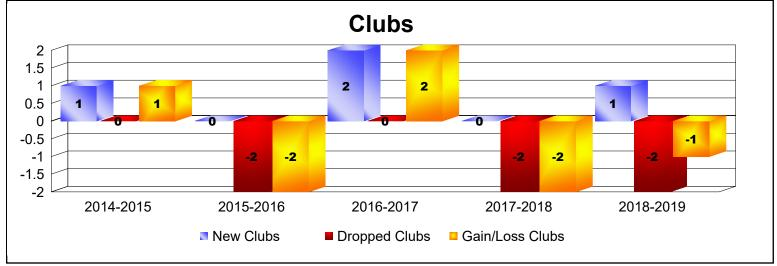
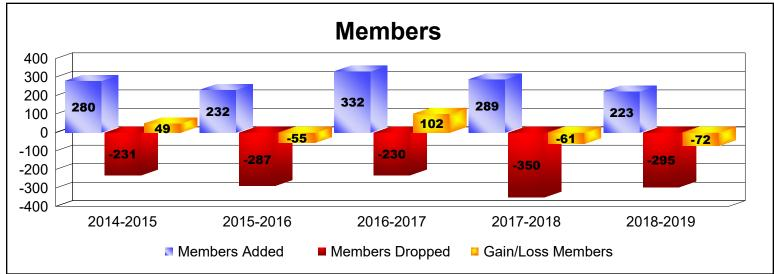
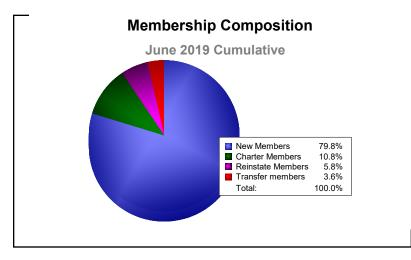
District 4 L4

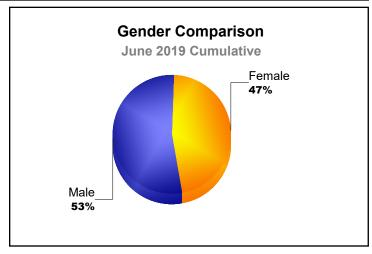
As of June 2019 Cumulative

Year	New Clubs	Dropped Clubs	Gain/ Loss Clubs	New Members	Charter Members	Reinstate Members	Transfer Members	Total Member Added	Total Members Dropped	Gain/ Loss Members
2014-2015	1	0	1	240	28	7	5	280	-231	49
2015-2016	0	-2	-2	213	0	9	10	232	-287	-55
2016-2017	2	0	2	253	68	8	3	332	-230	102
2017-2018	0	-2	-2	252	1	10	26	289	-350	-61
2018-2019	1	-2	-1	178	24	13	8	223	-295	-72
Average	1	-1	0	227	24	9	10	271	-279	-7









MBR0065 Page 1 of 1 10/23/2019 1:29:22PM